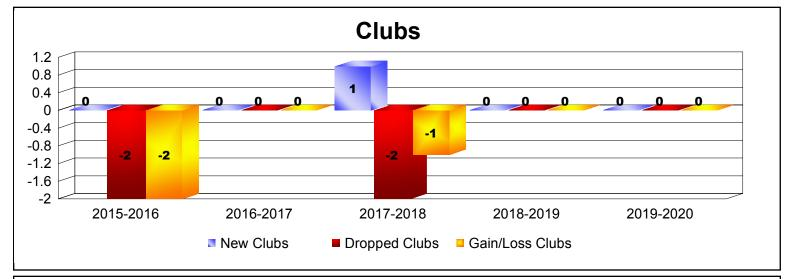
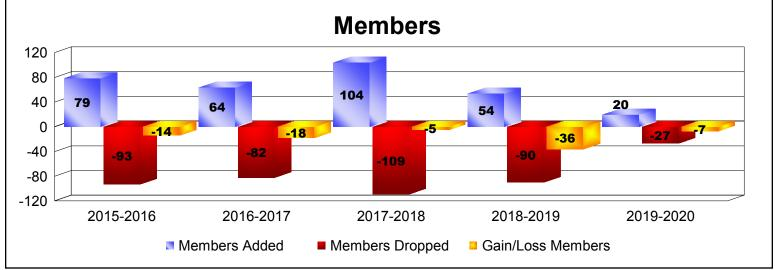
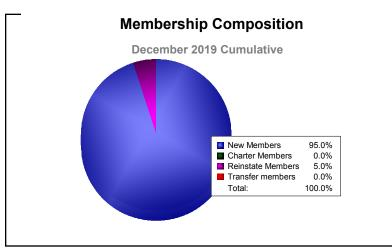
District 38 I

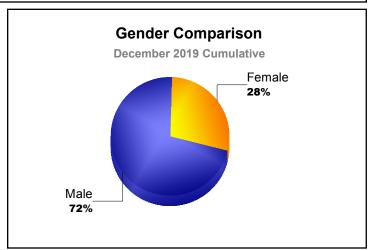
As of December 2019 Cumulative

Year	New Clubs	Dropped Clubs	Gain/ Loss Clubs	New Members	Charter Members	Reinstate Members	Transfer Members	Total Member Added	Total Members Dropped	Gain/ Loss Members
2015-2016	0	-2	-2	73	0	1	5	79	-93	-14
2016-2017	0	0	0	60	0	1	3	64	-82	-18
2017-2018	1	-2	-1	78	21	0	5	104	-109	-5
2018-2019	0	0	0	51	2	0	1	54	-90	-36
2019-2020	0	0	0	19	0	1	0	20	-27	-7
Average	0	-1	-1	56	5	1	3	64	-80	-16









MBR0065 Page 1 of 1 1/6/2020 4:35:39AM